SIEMENS

Technical Data CENTRA HP BTE

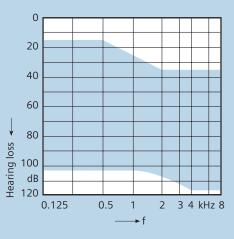
Premium Features

- Digital 16-channel amplifier with 8 fully adjustable compression channels
- Programmable BTE instrument with SoundSmoothing™ technology, DataLearning™ technology, and e2e wireless™
- Optimized solution for binaural fitting
- For moderate to profound hearing losses
- Binaural program selection with e2e wireless
- High performance directional microphone, automatic and multi-channel adaptive operation
- Automatic and adaptive feedback cancellation
- Automatic situation detection with music detection
- Adaptive noise reduction and adaptive speech enhancement
- eWindScreen[™], wind noise reduction system
- Professional and efficient fitting with the workflow oriented CONNEXX[™] software

Standard Features

- SoundSmoothing technology
- DataLearning technology
- e2e wireless technology
- Audio input with FM compatibility
- Telephone coil with AutoPhone™
- Volume control with learning function
- Battery compartment with lock and ON/OFF switch
- Push button for program selection with alerting tones for program change
- Programmable ON/OFF function for push button
- Four individual hearing programs for microphone, audio shoe and telecoil mode
- Battery type 13
- Alerting tones for low battery voltage





Options & Accessories

- Available in the following colors: beige, brown, grey, granite, silver, black, transparent, and translucent fun colors: purple, green, blue, orange and pink
- ePocket[™], bi-directional remote control with read out function, program change and volume adjustment
- Audio shoe
- Small ear hook
- Eyeglass adapter
- Materials to support pediatric fittings (use and care kit, storybooks, and more)

CENTRA HP BTE Technical Data

	2cc coupler
Output Sound Pressure Level Peak HF-Average OSPL 90	Standard ANSI S3.22-2003 136 dB 129 dB
Gain (Input 50 dB) Peak HF-Average Reference test gain	75 dB 67 dB 52 dB
Frequency Range Low frequency limit High frequency limit	<100 Hz 5200 Hz
Total Harmonic Distortion 500 Hz 800 Hz 1600 Hz	4% 2% 1%
Equivalent Input Noise Induction Coil Sensitivity HFA SPLITS* (left/right) STS** (left/right)	11 dB 108/112 dB -4/0 dB
AGC-O (CK = -21 dB) Attack time Release time	5 ms 100 ms
Battery Type Voltage Current Drain Typical Life	13 cell zinc-air 1.3 v 1.4 mA ~160 h

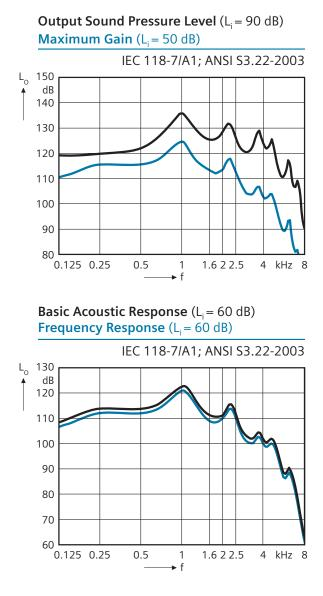
Technical information for e2e wireless function: Operating frequencies: $f_{low} = 115$ kHz, $f_{high} = 120$ kHz; Rated H-field strengh (maximum): -11,5 μ A/m at 3 meters.

*SPLITS = Coupler SPL for an Inductive Telephone Simulator

**STS = Simulated Telephone Sensitivity Measure instructions: Instrument in linear setting. Input signal: Sinus Burst; Frequency: 2500 Hz; Low Level: 33 dB; High Level: 60 dB; Interval: 250 ms; On; Time: 125 ms.

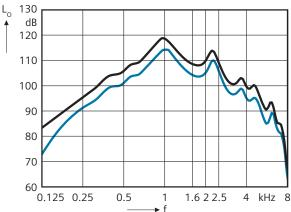
CENTRA HP BTE Basic Data

2 cmm coupler









CENTRA HP BTE Fitting Information

The programming socket lies under a flap below the program button. Use a suitable tool to open the flap. After the programming procedure is complete, close the flap using your fingernail.
Changing the Typeplates To mark the left and right side of the CENTRA HP instruments when fitting binaurally, exchange the housing colored typeplates on the inner curve of the instruments for blue (left) and red (right). Use a suitable tool to lift and remove the typeplate. Lock the two pins on the new typeplate into the openings and press gently into position with your finger.
ePocket [™] The CENTRA hearing system supports the use of ePocket [™] , a bi-directional remote control with read out function. ePocket can change the hearing programs and the volume of CENTRA. The ePocket read out function will display the current program, volume level and battery status of the instrument(s). ePocket includes a cover and clip.
Audio Shoe To attach an audio shoe to CENTRA HP, open the battery compartment to the first stop. Open the flap under the programming socket and hook the audio shoe in from the front. Press the audio shoe into place so that it attaches to the back and the curve of the audio shoe presses against the bottom of the hearing system. To remove the audio shoe, pull it toward the front. Then unhook the audio shoe and close the flap.
Earhook, small For optimal fitting to smaller ears, a small earhook is an available option.
Pediatric Accessories A Use and Care kit containing items to care for hearing instruments (blower, stethoset, drying kit, and more) and a teddy bear wearing hearing instruments packed into a colorful lunchbox; storybooks for children about hearing loss, and other materials are available to support pediatric fittings. For more

Programming Socket

information or to order pediatric materials, contact your Siemens Sales Representative.

Siemens Hearing Instruments, Inc. locations

United States Headquarters/Northeast Manufacturing Facility: 10 Constitution Avenue, P.O. Box 1397, Piscataway, NJ 08855-1397 • (732) 562-6600 or (800) 766-4500 Midwest Manufacturing Facility: (847) 808-1200 or (800) 333-9083 West Manufacturing Facility: (562) 404-4531 or (800) 998-9787 Technical Support for Software and Systems: (888) 231-1333

www.usa.siemens.com/hearing

Siemens Hearing Instruments

A Division of Siemens Canada Limited

320 Pinebush Road, Cambridge, Ontario, Canada N1T 1Z6 • (519) 622-5200 or (800) 663-0620

Information in this brochure subject to change without notice. © 2006 Siemens Hearing Instruments, Inc. All rights reserved